

### US00D364851S

# United States Patent [19]

Oct. 13, 1994

References Cited

U.S. PATENT DOCUMENTS

D14/107-109; D13/162, 184, 199; 312/208.1,

223.2, 223.3, 194; 360/97.01, 97.04, 98.01,

1/1994 Jasinski et al. ...... D14/100

4/1994 Hultgren et al. ...... D14/100

99.01, 99.12; 361/600, 622, 694

#### Moffatt et al.

Term:

[22] Filed:

[56]

D. 345,479 D. 345,964

D. 347,420

[21] Appl. No.: 29,682

Des. 364,851 **Patent Number: Date of Patent:** \*\*Dec. 5, 1995 [45]

[54]	DESKTO	P PERSONAL COMPUTER	D. 351,142 10/1994 Foy et al
[75]	Toshitaka Imai, Saga	Susan S. Moffatt, Boca Raton, Fla.; Toshitaka Imai, Sagamihara, Japan; John A. Wiseman, Ridgefield, Conn.;	Primary Examiner—Freda S. Nunn Attorney, Agent, or Firm—Bernard D. Bogdon
		Joseph E. Jasinski, Boca Raton, Fla.	[57] <b>CLAIM</b>
[73]	Assignee:	International Business Machines	The ornamental design for a desktop personal computer, as

shown and described. Corporation, Armonk, N.Y. 14 Years

## DESCRIPTION

FIG. 1 is a reduced right side perspective view of a desktop personal computer with the front slide door closed;

FIG. 2 is a reduced right side perspective view with the front slide door open thereof;

FIG. 3 is a reduced left side perspective view with the front slide door closed thereof;

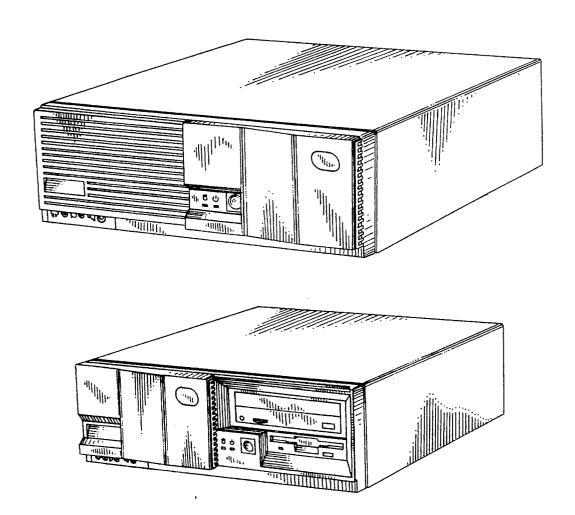
FIG. 4 is a front elevational view with the front slide door open thereof the rear elevational view being unornamented; FIG. 5 is a front elevational view with the front slide door open thereof;

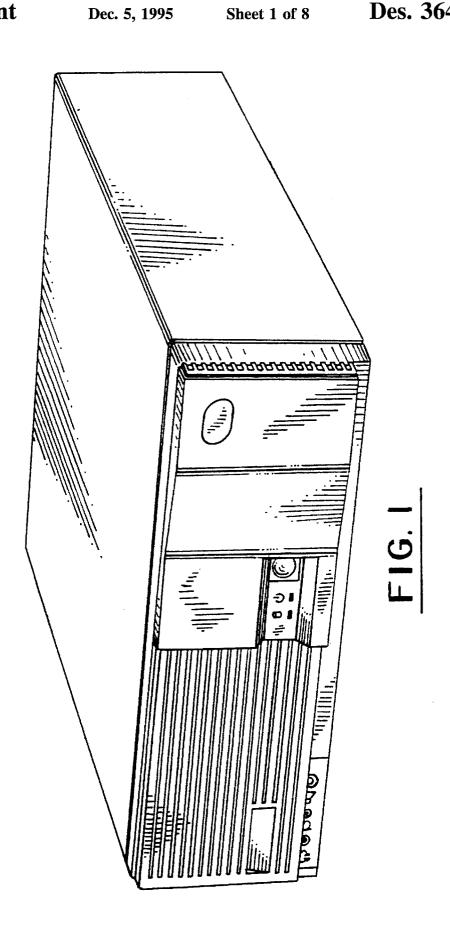
FIG. 6 is a right side elevational view thereof;

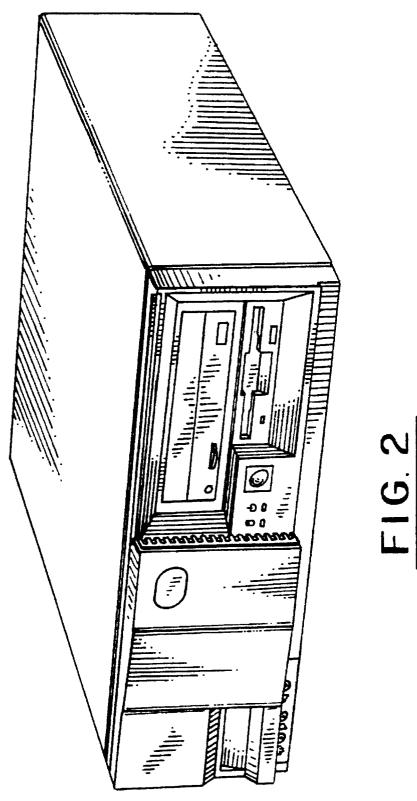
FIG. 7 is a left side elevational view thereof; and,

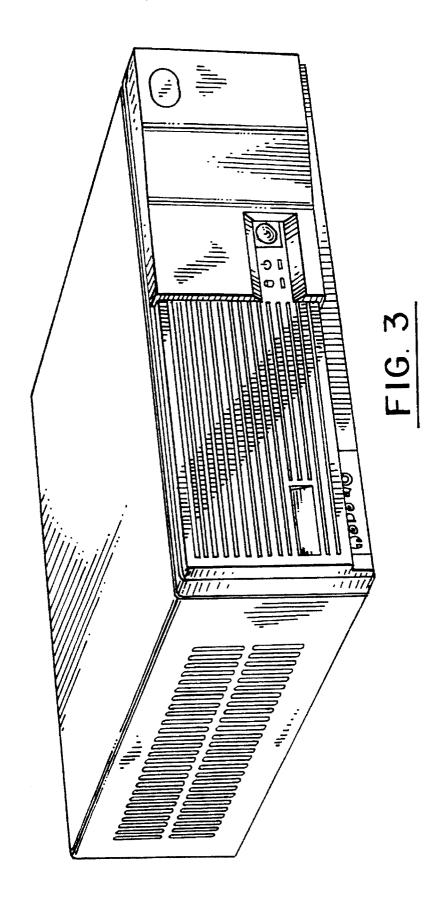
FIG. 8 is a reduced top plan view thereof the bottom is unornamented except for the inclusion of the supports.

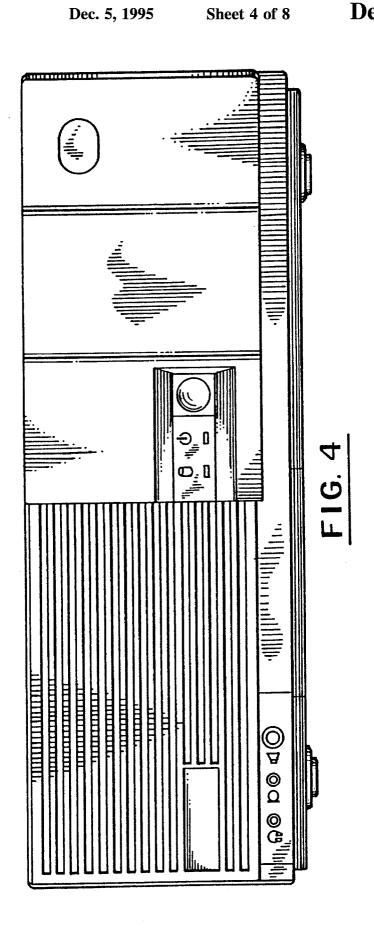
## 1 Claim, 8 Drawing Sheets

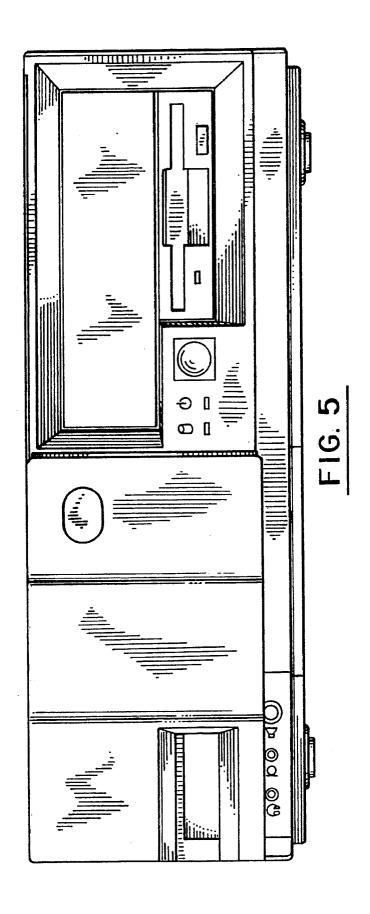


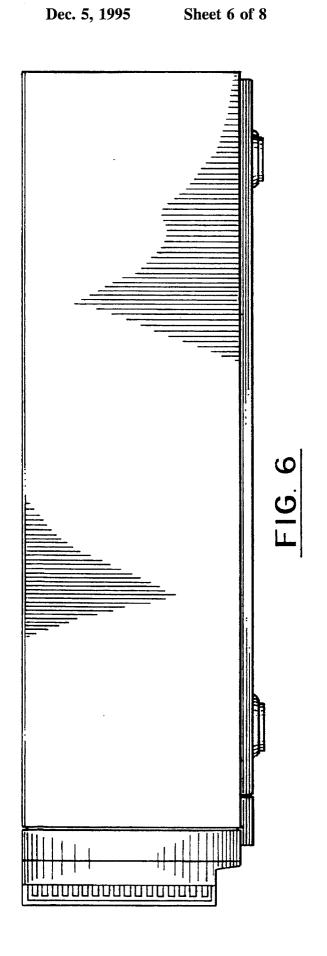


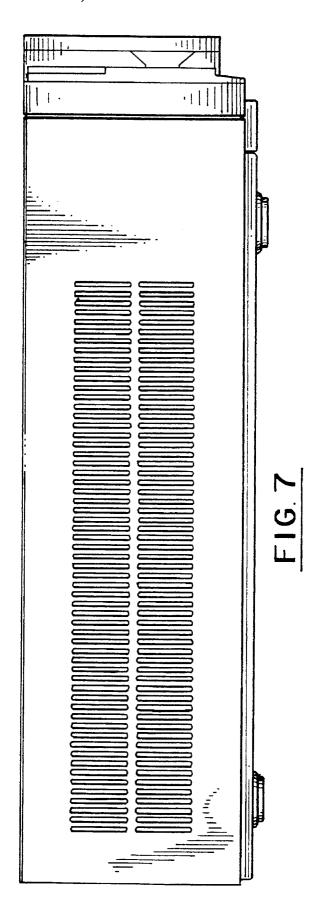















FIG. 8